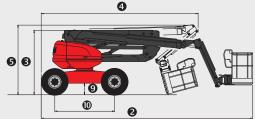
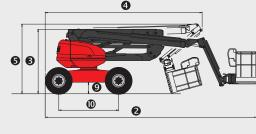
180 ATJ

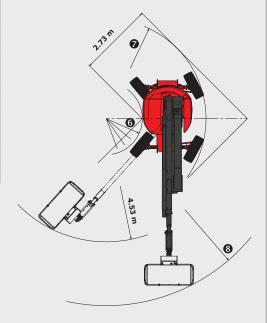
	180 ATJ
Working height	17.65 m
Platform height	15.65 m
Articulation height	7.15 m
Outreach	10.60 m
Jib tilting	+70°/-70°
Basket rotation	+90°/-90°
Turret rotation	350°
Capacity	230 kg
Number of persons (indoor/outd	r) 2/2
Basket (width and length)	1.80 x 0.80 m
1. Overall width	2.30 m
2. Overall length	7.77 m
3. Overall height	2.37 m
4. Overall length when folde	5.77 m
5. Overall height when folde	2.53 m
6. Inside turning circle	1.32 m
7. Outside turning circle	3.66 m
8. Turning Radius (basket)	6.87 m
9. Ground clearance	42.5 cm
10. Wheelbase	2.20 m
Speed of forward movement	6 kph
Working speed	0.80 kph
Maximum slope accessible	40%
Maximum tilt	5° - 9%
Tyres Driving wheels	18"
Driving wheels	4
Steering/directional wheels	4
Weight (varies according to options & standards of	he country) 8090 kg
Engine	KUBOTA V2403-M
Power	45 HP
Environmental noise (LwA)	101 dB

3	2	1	0	1	2	3	4	5	6	7	8	9	10	11
						\bot	L		-			_		17
		~	4		6	Ш			L					16
		_)	/pi	皿								15
			1	4	/	6								1.
				/Y	F		_				1			1:
			!,	$/\!/$	Mag.	Ш								1:
			! //	/								7		1:
			1/7											10
			//							(ì	1		,
		/								/20	Щ			
										<u>///</u>		\blacksquare		
		A		_		_				1				7
										V	Ш	1		•
			///:	۲										
				1									\vdash	4
			M										\vdash	3
		A	=	1	**		4	_	_	Zħ.			\vdash	1
				2			1	甲	∄~		g.	1	4	1
3	2	U			.2	.3	4		_	7		44	10	11









Standard equipment					
Proportional levers					
4 simultaneous movements					
4 wheel drive					
4 wheel steer					
Wheels crab position					
Foam filled tyres					
Differential Lock					
Front Axle limited slip differential					
On Board Diagnostics					
Hour meter					
Fuel gauge with low level warning					
Tool box					
Protective cover with optional locking					
Horn					
Beacon					
Audible and visual display alarm for excessive slope					
Code Protected Machine Set Up					
Hooks for sling loading/lifting					
Electric Pump					
Predisposition 230V					
Dead man pedal					

- position of the position of
Oscillating Axle
Continuous Rotation
Wide Basket (2m10 x 0m80) with 20"
Onboard generator (3.50 kVA)
230V power input with differential circuit-breake
Predisposition compressed air
Predisposition of water
Working light
Special paint
Biodegradable oil
Warning Alarm for all movements
Warning Travel Alarm
Catalytic Convertor
Spark Arrester and overun valve
Anti Theft code
20" Wheels
Non Marking tyres
Certificate of verification
Safety harness
High capacity battery

Optional equipment



